Our Common Goal

Law Enforcement and School Partnerships

Captain Joey C. Mayeaux Ascension Parish Sheriff's Office

Vision 2000

- Be perceived as the finest Sheriff's Office in the state of Louisiana
- Have sufficient resources to fulfill our mission
- Have a highly competent work force
- Perception by all citizens that we live in a safe community
- All employees feel they are a valued part of the organization and its success

SSO Vs. SRO

- SRO
 - 6 Full time SRO's, each high school has 1 deputy permanently assigned and 2 supervisors.
 - SRO cover some school administration jobs
 - Issuing parking passes
 - Directing traffic
 - Issuing school lockers

SSO Vs. SRO

- SSO School Security Office
 - 6 full time SSO's which patrol the Primary and Middle Schools with over 5000 walk-throughs a year.
 - 16 Patrol Deputies which cover the 4 High Schools. With 1 deputy stationed at each high school for 2 week tours.

SSO Vs. SRO

SSO Duties

- Patrol parking lots
- Patrol school halls and grounds
- Be in areas of congregation (lunch room and commons area)
- Assist in school investigations
- Conduct law enforcement investigation

SSO

• Why Patrolmen

- Their normal duties keep them current on LE issues.
- They are not at the end of their career, but have a minimum of 2 years of enforcement.
- With only 2 week rotations as a SSO, the job doesn't become routine or stale.
- Students do not become overly familiar with them.

SSO

- Minimum requirements for SSO division
 - Minimum of 2 years in Patrol.
 - Qualify with a 90% score on handgun and rifle.
 - Pass the SOPAT physical fitness test.

SSO's What do you do with them?

- Treat them as you would any other professional.
- Understand their limits.
 - Search and Seizure
 - Miranda

SSO's What do you do with them?

• Fights

- School handles most disciplinary action unless there is
 - Blood
 - Battery of School official
 - Chaos


On these we will make an arrest.

SSO's What do you do with them?

- Off Campus issues
 - Give us the information in a timely manner
- Suspicious activity
 - Get the information to us as soon as possible
- Required reporting incident
 - Get the information to us as soon as possible
 - Let us investigate and determine if there is a criminal incident

Write Your Report Expecting Court






The Information We Need

Report information

- Write the story as you saw it.
- Write it in the first person.
- Use name instead of he, she, them.
- If you don't know their names use descriptions.
- Write in chronological order.
- If you don't write it, it didn't happen
- Remember to answer the basics: Who, What, When, Where, How, and Why.
- Watch out for the "grapevine"



The Information We Need


- Report Information Cont.
 - Information you know but didn't see first hand.
 - Include the information but note where you got the information from.

" I knew Johnny and Bobby were fighting so I broke it up"

Very conclusive straight to the point but what was left out.


"While in my room I heard a disturbance coming from the adjacent hall, which I believed to be a fight. Upon exiting my room I saw Bobby and Johnny fighting. I saw Bobby standing over Johnny holding Johnny's hands and Johnny continuing to kick Bobby."

A clear picture from your viewpoint.



• This report is your documentation of the incident.

- You will use it to refresh your memory 2-3 years later in some cases longer.
- It will be entered into court record.






When you have to go to court and defend your districts action or planning, are you ready.

Major Incidents: Outside the Day to Day

- Do you train?
- Are you and your team prepared?
- Are you covered legally?
- Is it documented?
- Can your plan survive the first gunshot?



Fight or Flight

- Triggering the effect your body/system encounters an unknown perceived threat.
 - -Flight:
 - You either "lock-up" or run away for safety. —Fight:
 - Agress the threat or immediately start thinking through the threat.
- Anyone caring for children must react in Fight mode or Thinking mode.

How did you react to a "startling" incident Fight or Flight Did you hunker down or did you try to identify the threat. The fight mode is the ability to think and then act when you are startled or threatened.

Training

• LEO are mandated to maintain 40 hours of training a year.

Firearms

Law

Defensive Tactics

Situational training

Building clearing

• Shoot/Don't Shoot

Interactive training

School Drills & Planning

- Lockdown drills
 - Unannounced
 - Complete school involvement
 - Debriefing and critique
- District Crisis Team meeting

Plan for a Lockdown

- Knowing your students...
 - -Diabetic
 - -Allergies
 - -Epileptic
 - -Social/Emotional/Behavior issues
 - -Infections

• What do you need?

-Student roster

- -basic first aid kit (lot of gauges pads & tape)
- -gloves
- -snacks
- –garbage bags
- -paper towels
- -tissue paper
- -5 gal bucket
- -water

After the Active Shooter

After the Shooting

• The active shooter

Three next steps

- Get medical aid in and evacuating the school.
- Account for all students
- Uniting student with their parents

Priorities inside the school

- Know injuries
 - Clearing/evacuating room that were involved in the incident.
 - Clearing/evacuating all rooms

Threat is Over?

- The known threat has been stopped, why not let the school come off Lockdown?
- +1.....
- 1 suspect is stopped how many more are there.

First Aid & Evacuation

Rescue Task Force - RTF

The RTF in a team of 5-6 people:

- 3 LEO's
 - -Cover team only duty is to provide cover for the Fire/EMS personnel
- 2-3 EMS
 - -FIRE/EMS team trained to work with LEO. The will stabilize the patient and stretcher them to Triage Point.

Evacuation Teams

These are made up of LEO

Evacuation

Every Room has a Suspect. When the police open the classroom door, everyone will be ordered to put their hands up.

Safety Safety Safety

- If everyone put there hands up we can see that there are no threats.
- Gives the student the chance to let us know if a suspect is hiding amongst them.
- You will be told to keep your hand up until everyone is checked.

Keep it together

Keep your class together.

It is going to feel like mass confusion,

but keeping class integrity is going to be important.

Active Shooter Exercise

LEPP

- LEPP Law Enforcement Processing Point
- School officials will check in student by class accountability
- LEO will do a quick brief to determine if there are any witnesses in the group
- School officials will process out the class/students.

Reunification Center

After leaving the LEPP they will be transported to the Reunification Center, which is run by the school, not LEO.

- All parents will go to this predetermined location. (Determined before school year.)
- Children will be signed out by parent or legal guardian.
- Parent notifications.

Our Common Goal

